Data Sheet

10W 9XXnm Uncooled Multimode Laser Diode Module

LD-9XX+/-10NM-10.0W-25C-2PIN-1064



We delivers diode lasers employing professional coupling technology, that enjoy multiple advantages, e.g., compact design, stable output power, high power, high efficiency and convenient packaging. These laser diode modules can provide solutions for fiber laser applications and direct suppliers.

The performance and aging tests have been performed upon the production line to guarantee reliable, stable and long lifetime of products. To provide customers with high-quality, high cost performance products is the company's goal.

Key Parameters:

- Based on single fire spot laser module
- High output power 10W
- High stability
- 0.22NA 105μm core multimode fiber
- Parallel weld 2-Pin sealed package
- Standard central wavelength915nm/940nm/975nm
- RoHS compliance

Application:

- Medica
- Lighting
- pump source
- Material processing

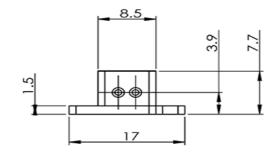
Specification:

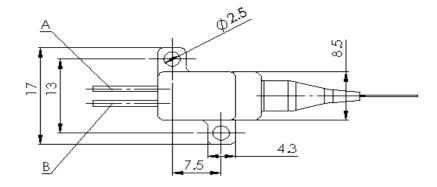
Functional parameters are tested on condition that the heat sink temperature is 25 degree, contact resistance of the component and the heat sink is smaller than 1CM2 K/W.

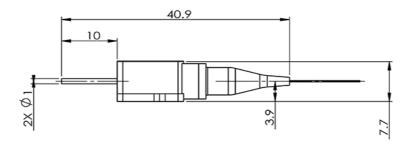
Parameter	Min	Тур	Max	Unit	Conditions
CW Output Power	10	-	-	W	
Centre Wavelength					
915-DG	915±5	915±10	-	nm	HR@ 1050-1150>25dB,
940-DG	940±5	940±10	-		HR@ 1060-1100>30dB
975-DG	975±5	975±10	-		
Spectral Width	-	3	6	nm	
Threshold Current	-	0.55	0.9	А	
Operating Current	-	11.5	12.5	А	
Operating Voltage	-	1.8	2.2	V	
Convention Efficiency	-	48	-	%	
>90% Power	-	0.15	-	NA	
Wavelength Turning vs. Temperature	-	0.3	-	nm/℃	
Slop Efficiency	-	0.9	-	W/A	
Storage Temperature	-30	-	70	°C	Non-Condensing
Operating Temperature	15	-	55	°C	
Fiber Bend Radius	30	-	-	mm	
Buffer Diameter	-	250	-	μm	
Cladding Diameter	-	125	-	μm	
Core Diameter	-	105	-	μm	
Numeric Aperture	-	0.22	-	-	0.15
Fiber Connector	-	со	-	-	ST,SMA905,FC

Data Sheet


2. Dimension Diagram







- 3. Instructions
- Avoid eyes or skin exposure to direct or scattered radiation;
- ESD protection is required for transportation, storage and operation; short-circuit protection between pins is required for transportation and storage.
- Please connect pins by solder when operating current is over 6A; solder point should be close to the root of pins with a max soldering temperature at 260°C and a duration less than 10 seconds;
- Drive constant current power supply by laser and avoid surge while working;
- Operate under rated current and rated power;
- Good heat dissipation is required;
- Operating temperature is 15°C~55°C;
- Storage temperature is $-30^{\circ}\text{C}^{-}+70^{\circ}\text{C}$.



PIN OUT:

PIN Description
A LD +

B LD-







